



NRPF Connect Data Report 2022/23

Yorkshire & the Humber

Introduction



What is the NRPF Connect data report 2022/23?

This data report collates and analyses the data recorded by councils in Yorkshire and the Humber using NRPF Connect in the 2022/23 financial year. It provides a snapshot of referrals made and the support provided by social care services around the UK for people with no recourse to public funds (NRPF). The data is used to inform policy recommendations.

What is NRPF Connect?

NRPF Connect is the national database and case management tool for councils to record details of households with NRPF that are being provided with accommodation and/or financial support by social services, hosted by the NRPF Network.

What support is recorded on NRPF Connect?

Councils can provide accommodation and financial support to people who are excluded from claiming benefits and mainstream housing assistance when statutory duties are engaged under social care legislation. Local authorities across the UK record the social care services they provide to families, adults with care needs, and care leavers with no recourse to public funds (NRPF). You can read more about NRPF support on the <a href="https://www.nrps.com/n

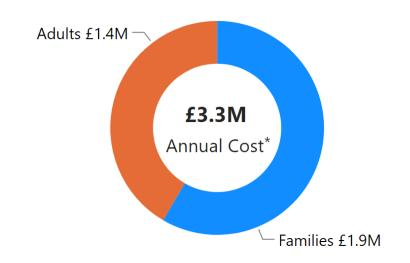
Notes on the data

- "Adults" refers to adults with care needs provided with support under S18(1) Care Act 2014, S19(1) Care Act 2014, S12 Social Work (Scotland) Act 1968, P7 Housing Act 1996, S1 Localism Act 2011, or S117 Mental Health Act 1983.
- "Families" refers to families with a child in need with support under S17 Children Act 1989 or S22 Children (Scotland) Act 1995.
- "Children and care leavers" refers to looked after children and young people leaving care supported under Children (Leaving Care) Act 2000, S20 Children Act 1989, S25 Children (Scotland) Act 1995, or S29 & S30 Children (Scotland) Act 1995.
- "Support costs" relate to accommodation and financial support (subsistence) costs only, and do not include staffing or other costs incurred by councils delivering support to NRPF households.
- Data was last downloaded from NRPF Connect on 05/12/2023

Key

- * Weekly cost at end of quarter/year x 52
- † For supported cases open at end of quarter/year
- [‡] Those awaiting a first immigration check have been removed from the summary





Support ended due to grant of Leave to Remain

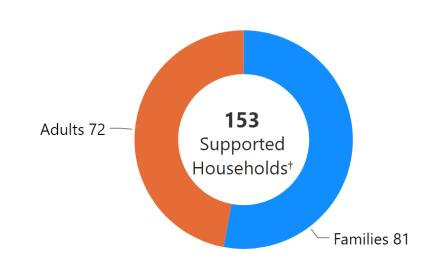
Adults

Families

53%

66%





Average days on support[†]

Adults

Families

882

562





Adults with care and support needs

Costs and Caseloads - Adults with care and support needs

Local authorities uploading financial data:

3 / 4 subscribers

Bradford	Kirklees	Sheffield	
----------	----------	-----------	--

Referrals and Supported Households

	Q1	Q2	Q3	Q4	Total
New referrals	27	55	45	41	168
New households taken on for support	23	30	31	30	114
Supported households closed	15	24	26	27	92

Time on support

	Q1	Q2	Q3	Q4
Average number of days on support [†]	976	888	877	882
Households supported for 1000 days [†]	16	15	18	19
1000 day households as % of total [†]	28%	23%	26%	26%

Support Costs

	Q1	Q2	Q3	Q4
Supported households [†]	58	64	69	72
Dependents of supported households [†]	9	6	8	7
Total weekly cost †	£19.3K	£20.0K	£20.8K	£26.2K
Average annual cost per household ^{†*}	£17.3K	£16.3K	£15.7K	£18.9K
Total annual cost ^{†*}	£1.0M	£1.0M	£1.1M	£1.4M



Immigration Status of Supported Households - Adults with care and support needs

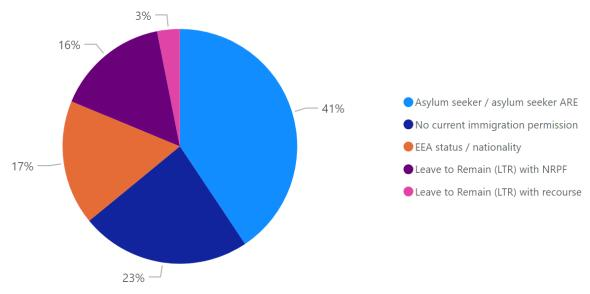
Immigration status - financially supported as of 31 March 2023

Immigration Status	Immigration Status Groups	Count	Percentage
Illegal entrant / Deception - claimed asylum	Asylum seeker / asylum seeker ARE	16	22%
Overstayer / Breach - claimed asylum	Asylum seeker / asylum seeker ARE	8	11%
Port Case	Asylum seeker / asylum seeker ARE	2	3%
Awaiting first immigration check	Awaiting first immigration check	8	11%
EEA / family member (resident Dec 20)- unlawfully present	EEA status / nationality	3	4%
Pre-settled status LTR (EUSS)	EEA status / nationality	8	11%
Leave to Enter as visitor - NRPF	Leave to Remain (LTR) with NRPF	1	1%
Limited leave with NRPF (10 year route)	Leave to Remain (LTR) with NRPF	1	1%
Limited leave with NRPF (other)	Leave to Remain (LTR) with NRPF	8	11%
DDV Concession	Leave to Remain (LTR) with recourse	2	3%
Illegal entrant / Deception - did not claim asylum	No current immigration permission	1	1%
Overstayer / Breach - did not claim asylum	No current immigration permission	10	14%
Status not confirmed	No current immigration permission	4	6%
Total		72	100%

Summary of immigration status - supported as of 31 March 2023‡

Immigration Status Groups	Count	Percentage
Asylum seeker / asylum seeker ARE	26	41%
No current immigration permission	15	23%
EEA status / nationality	11	17%
Leave to Remain (LTR) with NRPF	10	16%
Leave to Remain (LTR) with recourse	2	3%
Total	64	100%

Summary of immigration status - supported as of 31 March 2023‡





Immigration Status of Referred Households - Adults with care and support needs

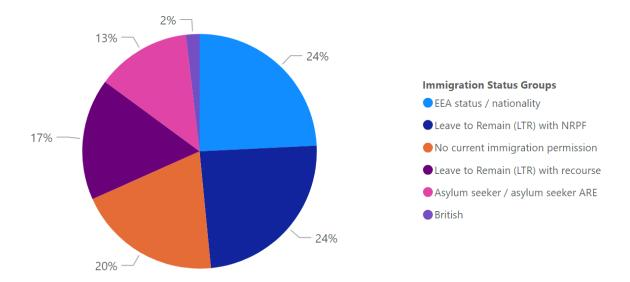
Immigration status - all referrals for the year

Immigration Status	Immigration Status Groups	Count	Percentage
Illegal entrant / Deception - claimed asylum	Asylum seeker / asylum seeker ARE	12	7%
Overstayer / Breach - claimed asylum	Asylum seeker / asylum seeker ARE	8	5%
Port Case	Asylum seeker / asylum seeker ARE	1	1%
Awaiting first immigration check	Awaiting first immigration check	7	4%
British	British	3	2%
EEA / family member (resident Dec 20)- unlawfully present	EEA status / nationality	15	9%
Pre-settled status LTR (EUSS)	EEA status / nationality	21	13%
Settled status ILR (EUSS)	EEA status / nationality	3	2%
Leave to Enter as visitor - NRPF	Leave to Remain (LTR) with NRPF	2	1%
Limited leave with NRPF (10 year route)	Leave to Remain (LTR) with NRPF	1	1%
Limited leave with NRPF (other)	Leave to Remain (LTR) with NRPF	36	21%
DDV Concession	Leave to Remain (LTR) with recourse	19	11%
Discretionary Leave (DL) - other	Leave to Remain (LTR) with recourse	1	1%
Humanitarian Protection	Leave to Remain (LTR) with recourse	2	1%
Indefinite Leave	Leave to Remain (LTR) with recourse	2	1%
Limited leave with recourse to public funds (following COC)	Leave to Remain (LTR) with recourse	1	1%
Limited leave with recourse to public funds (other)	Leave to Remain (LTR) with recourse	1	1%
Refugee Status	Leave to Remain (LTR) with recourse	1	1%
Illegal entrant / Deception - did not claim asylum	No current immigration permission	1	1%
Overstayer / Breach - did not claim asylum	No current immigration permission	13	8%
Status not confirmed	No current immigration permission	18	11%
Total		168	100%

Immigration status - all referrals for the year‡

Immigration Status Groups	Count	Percentage
EEA status / nationality	39	24%
Leave to Remain (LTR) with NRPF	39	24%
No current immigration permission	32	20%
Leave to Remain (LTR) with recourse	27	17%
Asylum seeker / asylum seeker ARE	21	13%
British	3	2%
Total	161	100%

Immigration status - all referrals for the year‡





Case Closure Reasons - Adults with care and support needs

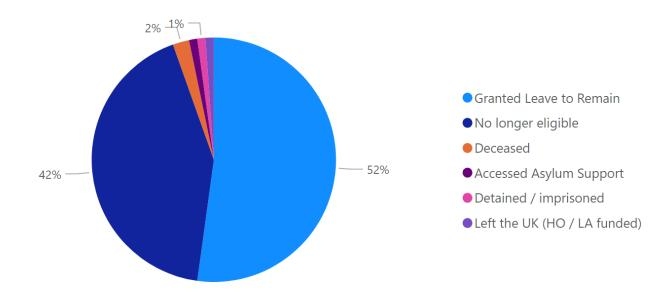
Closure reason - all closures in the year

Reason for closure	Count	Percentage	Avg days on support
Granted Leave to Remain	48	52%	123
No longer eligible	39	42%	245
Deceased	2	2%	314
Accessed Asylum Support	1	1%	7
Detained / imprisoned	1	1%	3364
Left the UK (HO / LA funded)	1	1%	466
Total	92	100%	217

Onward referral for those no longer eligible

Referral	Count	Avg days on support
Mainstream benefits and housing services	12	692
Refuge accommodation (not LA funded)	10	13
NRM accommodation	8	42
Support accessed through friends / family	7	98
Employment	1	116
Support accessed through VCS	1	6
Total	39	245

Closure reason - all closures in the year







Families with Children in Need

Costs and Caseloads - Families

Local authorities uploading financial data:

4 / 4 subscribers

Bradford	\supset \subset	Kirklees	\supset \subset	Leeds	\bigcirc
Sheffield					

Referrals and Supported Households

	Q1	Q2	Q3	Q4	Total
New referrals	28	31	51	30	140
New households taken on for support	19	9	19	16	63
Supported households closed	21	11	33	18	83

Time on support

	Q1	Q2	Q3	Q4
Average number of days on support [†]	481	559	556	562
Households supported for 1000 days [†]	10	12	11	12
1000 day households as % of total [†]	10%	12%	13%	15%

Support Costs

	Q1	Q2	Q3	Q4
Supported households [†]	99	97	83	81
Dependents of supported households [†]	197	183	169	162
Total weekly cost †	£28.0K	£27.8K	£29.7K	£36.8K
Average annual cost per household ^{†*}	£14.7K	£14.9K	£18.6K	£23.6K
Total annual cost ^{†*}	£1.5M	£1.4M	£1.5M	£1.9M



Yorkshire & the Humber

Immigration Status of Supported Households - Families

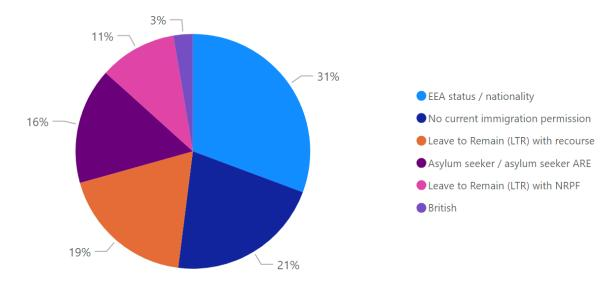
Immigration status - financially supported as of 31 March 2023

Immigration Status	Immigration Status Groups	Count	Percentage
Illegal entrant / Deception - claimed asylum	Asylum seeker / asylum seeker ARE	2	2%
Overstayer / Breach - claimed asylum	Asylum seeker / asylum seeker ARE	6	7%
Port Case	Asylum seeker / asylum seeker ARE	4	5%
Awaiting first immigration check	Awaiting first immigration check	6	7%
British	British	2	2%
EEA / family member (resident Dec 20)- unlawfully present	EEA status / nationality	9	11%
EEA national	EEA status / nationality	1	1%
EUSS application submitted pre-30 June 2021	EEA status / nationality	1	1%
Pre-settled status LTR (EUSS)	EEA status / nationality	12	15%
Limited leave with NRPF (10 year route)	Leave to Remain (LTR) with NRPF	1	1%
Limited leave with NRPF (other)	Leave to Remain (LTR) with NRPF	7	9%
DDV Concession	Leave to Remain (LTR) with recourse	4	5%
Humanitarian Protection	Leave to Remain (LTR) with recourse	1	1%
Indefinite Leave	Leave to Remain (LTR) with recourse	2	2%
Limited leave with recourse to public funds (10 year route)	Leave to Remain (LTR) with recourse	3	4%
Limited leave with recourse to public funds (other)	Leave to Remain (LTR) with recourse	3	4%
Refugee Status	Leave to Remain (LTR) with recourse	1	1%
Illegal entrant / Deception - did not claim asylum	No current immigration permission	2	2%
Overstayer / Breach - did not claim asylum	No current immigration permission	10	12%
Status not confirmed	No current immigration permission	4	5%
Total		81	100%

Summary of immigration status - supported as of 31 March 2023‡

Immigration Status Groups	Count	Percentage
EEA status / nationality	23	31%
No current immigration permission	16	21%
Leave to Remain (LTR) with recourse	14	19%
Asylum seeker / asylum seeker ARE	12	16%
Leave to Remain (LTR) with NRPF	8	11%
British	2	3%
Total	75	100%

Summary of immigration status - supported as of 31 March 2023‡





Immigration Status of Referred Households - Families

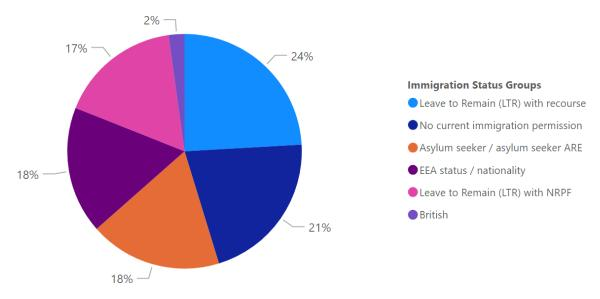
Immigration status - all referrals for the year

Immigration Status	Immigration Status Groups	Count	Percentage
Illegal entrant / Deception - claimed asylum	Asylum seeker / asylum seeker ARE	13	9%
In Country Asylum Seeker	Asylum seeker / asylum seeker ARE	3	2%
Overstayer / Breach - claimed asylum	Asylum seeker / asylum seeker ARE	2	1%
Port Case	Asylum seeker / asylum seeker ARE	7	5%
Awaiting first immigration check	Awaiting first immigration check	3	2%
British	British	3	2%
EEA / family member (resident Dec 20)- unlawfully present	EEA status / nationality	6	4%
Pre-settled status LTR (EUSS)	EEA status / nationality	13	9%
Settled status ILR (EUSS)	EEA status / nationality	5	4%
Leave to Enter as visitor - NRPF	Leave to Remain (LTR) with NRPF	1	1%
Limited leave with NRPF (10 year route)	Leave to Remain (LTR) with NRPF	5	4%
Limited leave with NRPF (other)	Leave to Remain (LTR) with NRPF	17	12%
DDV Concession	Leave to Remain (LTR) with recourse	12	9%
Indefinite Leave	Leave to Remain (LTR) with recourse	4	3%
Limited leave with recourse to public funds (10 year route)	Leave to Remain (LTR) with recourse	9	6%
Limited leave with recourse to public funds (other)	Leave to Remain (LTR) with recourse	5	4%
Refugee Status	Leave to Remain (LTR) with recourse	3	2%
Overstayer / Breach - did not claim asylum	No current immigration permission	13	9%
Status not confirmed	No current immigration permission	16	11%
Total		140	100%

Immigration status - all referrals for the year‡

Immigration Status Groups	Count	Percentage
Leave to Remain (LTR) with recourse	33	24%
No current immigration permission	29	21%
Asylum seeker / asylum seeker ARE	25	18%
EEA status / nationality	24	18%
Leave to Remain (LTR) with NRPF	23	17%
British	3	2%
Total	137	100%

Immigration status - all referrals for the year‡





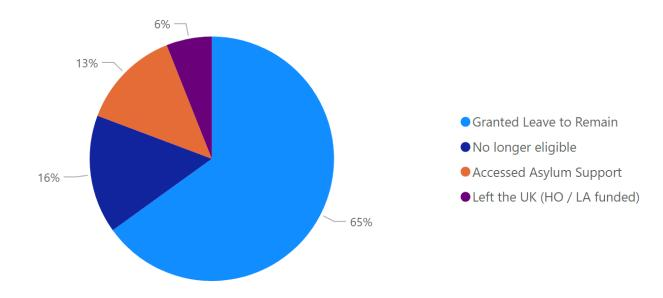
Closure reason - all closures in the year

Reason for closure	Count	Percentage	Avg days on support
Granted Leave to Remain	54	65%	449
No longer eligible	13	16%	360
Accessed Asylum Support	11	13%	276
Left the UK (HO / LA funded)	5	6%	277
Total	83	100%	401

Onward referral for those no longer eligible

Referral	Count	Avg days on support
Mainstream benefits and housing services	8	373
Support accessed through friends / family	2	539
Employment	1	193
NRM accommodation	1	344
Referred to borough where ordinary resident	1	80
Total	13	360

Closure reason - all closures in the year







Looked after Children and Care Leavers

Local authorities uploading financial data:

(.../ 4 subscribers



Referrals and Supported Households

	Q1	Q2	Q3	Q4	Total
New households taken on for support	(Blank)	(Blank)	(Blank)	(Blank)	(Blank)
New households added	(Blank)	1	(Blank)	1	2
Households closed	(Blank)	(Blank)	2	1	3

Open Households

	QT	Q2	Q3	Q4
Open households [†]	5	5	4	4
Open households under age of 18 [†]	4	4	3	3
Open households aged 18-20 [†]	1	1	(Blank)	(Blank)
Open households aged 21-24 [†]	(Blank)	(Blank)	1	1

Support Costs

	QT	Q2	ŲS	Q4
Financially supported households [†]	(Blank)	(Blank)	(Blank)	(Blank)
Total weekly cost [†]	(Blank)	(Blank)	(Blank)	(Blank)
Average annual cost per household†*	(Blank)	(Blank)	(Blank)	(Blank)
Total annual cost ^{†*}	(Blank)	(Blank)	(Blank)	(Blank)



Immigration Status of Supported Households - Children and Care Leavers

Immigration status - open cases as of 31 March 2023

Immigration Status	Immigration Status Groups	Count	Percentage
EEA national	EEA status / nationality	1	25%
EEA national - no record on HO systems	EEA status / nationality	1	25%
EUSS application submitted pre-30 June 2021	EEA status / nationality	1	25%
Illegal entrant / Deception - claimed asylum	Asylum seeker / asylum seeker ARE	1	25%
Total		4	100%

Summary of immigration status - open cases as of 31 March 2023

Immigration Status Groups	Count	Percentage
EEA status / nationality	3	75%
Asylum seeker / asylum seeker ARE	1	25%
Total	4	100%

Summary of immigration status - open cases as of 31 March 2023

