



### NRPF Connect Data Report 2022/23

Scotland

### Introduction



### What is the NRPF Connect data report 2022/23?

This data report collates and analyses the data recorded by councils in Scotland using NRPF Connect in the 2022/23 financial year. It provides a snapshot of referrals made and the support provided by social care services around the UK for people with no recourse to public funds (NRPF). The data is used to inform policy recommendations.

### What is NRPF Connect?

NRPF Connect is the national database and case management tool for councils to record details of households with NRPF that are being provided with accommodation and/or financial support by social services, hosted by the NRPF Network.

### What support is recorded on NRPF Connect?

Councils can provide accommodation and financial support to people who are excluded from claiming benefits and mainstream housing assistance when statutory duties are engaged under social care legislation. Local authorities across the UK record the social care services they provide to families, adults with care needs, and care leavers with no recourse to public funds (NRPF). You can read more about NRPF support on the <a href="NRPF Network website">NRPF Network website</a>.

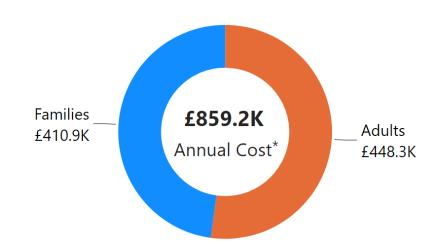
### Notes on the data

- "Adults" refers to adults with care needs provided with support under S18(1) Care Act 2014, S19(1) Care Act 2014, S12 Social Work (Scotland) Act 1968, P7 Housing Act 1996, S1 Localism Act 2011, or S117 Mental Health Act 1983.
- "Families" refers to families with a child in need with support under S17 Children Act 1989 or S22 Children (Scotland) Act 1995.
- "Children and care leavers" refers to looked after children and young people leaving care supported under Children (Leaving Care) Act 2000, S20 Children Act 1989, S25 Children (Scotland) Act 1995, or S29 & S30 Children (Scotland) Act 1995.
- "Support costs" relate to accommodation and financial support (subsistence) costs only, and do not include staffing or other costs incurred by councils delivering support to NRPF households.
- Data was last downloaded from NRPF Connect on 05/12/2023

### Key

- \* Weekly cost at end of quarter/year x 52
- † For supported cases open at end of quarter/year
- <sup>‡</sup> Those awaiting a first immigration check have been removed from the summary





Support ended due to grant of Leave to Remain

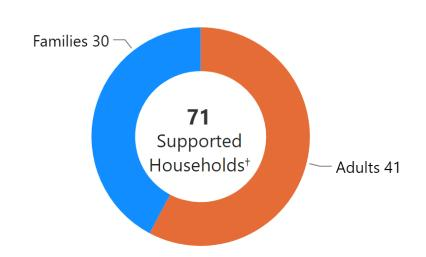
Adults

**Families** 

48%

**74%** 





Average days on support<sup>†</sup>

Adults

**Families** 

644

687





## Adults with care and support needs

### **Local authorities uploading financial data:**

1/3 subscribers

Edinburgh

### **Referrals and Supported Households**

	Q1	Q2	Q3	Q4	Total
New referrals	1	6	16	17	40
New households taken on for support	1	(Blank)	8	10	19
Supported households closed	1	8	3	17	29

### **Time on support**

	Q1	Q2	Q3	Q4
Average number of days on support <sup>†</sup>	868	958	810	644
Households supported for 1000 days <sup>†</sup>	10	8	10	10
1000 day households as % of total <sup>†</sup>	20%	19%	21%	24%

### **Support Costs**

	QT	Q2	Q3	Q4
Supported households <sup>†</sup>	51	43	48	41
Dependents of supported households <sup>†</sup>	2	2	2	2
Total weekly cost †	£7.1K	£6.7K	£8.7K	£8.6K
Average annual cost per household <sup>†*</sup>	£7.3K	£8.1K	£9.5K	£10.9K
Total annual cost <sup>†*</sup>	£370.6K	£350.2K	£453.9K	£448.3K



### Immigration Status of Supported Households - Adults with care and support needs

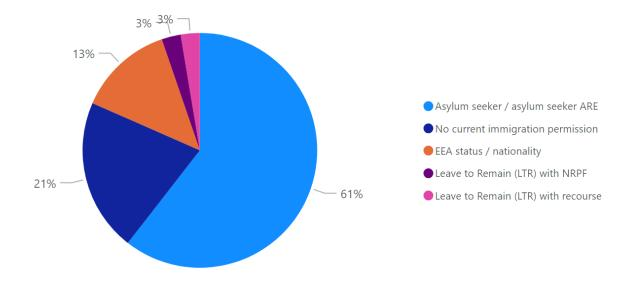
### Immigration status - financially supported as of 31 March 2023

Immigration Status	Immigration Status Groups	Count	Percentage
Illegal entrant / Deception - claimed asylum	Asylum seeker / asylum seeker ARE	10	24%
Overstayer / Breach - claimed asylum	Asylum seeker / asylum seeker ARE	12	29%
Port Case	Asylum seeker / asylum seeker ARE	1	2%
Awaiting first immigration check	Awaiting first immigration check	3	7%
EEA family permit	EEA status / nationality	1	2%
EUSS application submitted pre-30 June 2021	EEA status / nationality	2	5%
Pre-settled status LTR (EUSS)	EEA status / nationality	1	2%
Settled status ILR (EUSS)	EEA status / nationality	1	2%
Limited leave with NRPF (10 year route)	Leave to Remain (LTR) with NRPF	1	2%
Limited leave with recourse to public funds (10 year route)	Leave to Remain (LTR) with recourse	1	2%
No record held by Home Office	No current immigration permission	1	2%
Overstayer / Breach - did not claim asylum	No current immigration permission	6	15%
Status not confirmed	No current immigration permission	1	2%
Total		41	100%

### Summary of immigration status - supported as of 31 March 2023‡

Immigration Status Groups	Count	Percentage
Asylum seeker / asylum seeker ARE	23	61%
No current immigration permission	8	21%
EEA status / nationality	5	13%
Leave to Remain (LTR) with NRPF	1	3%
Leave to Remain (LTR) with recourse	1	3%
Total	38	100%

### Summary of immigration status - supported as of 31 March 2023‡





### **Immigration Status of Referred Households - Adults with care and support needs**

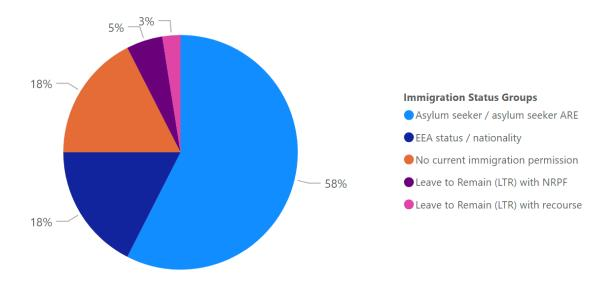
### Immigration status - all referrals for the year

Immigration Status	Immigration Status Groups	Count	Percentage
Illegal entrant / Deception - claimed asylum	Asylum seeker / asylum seeker ARE	8	20%
In Country Asylum Seeker	Asylum seeker / asylum seeker ARE	4	10%
Overstayer / Breach - claimed asylum	Asylum seeker / asylum seeker ARE	11	28%
EEA family permit	EEA status / nationality	1	3%
EUSS application submitted pre-30 June 2021	EEA status / nationality	3	8%
Pre-settled status LTR (EUSS)	EEA status / nationality	2	5%
Settled status ILR (EUSS)	EEA status / nationality	1	3%
Limited leave with NRPF (10 year route)	Leave to Remain (LTR) with NRPF	1	3%
Limited leave with NRPF (other)	Leave to Remain (LTR) with NRPF	1	3%
Refugee Status	Leave to Remain (LTR) with recourse	1	3%
Overstayer / Breach - did not claim asylum	No current immigration permission	4	10%
Status not confirmed	No current immigration permission	3	8%
Total		40	100%

### Immigration status - all referrals for the year‡

Immigration Status Groups	Count	Percentage
Asylum seeker / asylum seeker ARE	23	58%
EEA status / nationality	7	18%
No current immigration permission	7	18%
Leave to Remain (LTR) with NRPF	2	5%
Leave to Remain (LTR) with recourse	1	3%
Total	40	100%

### Immigration status - all referrals for the year‡





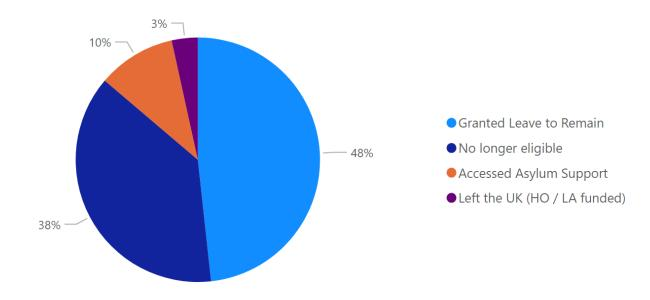
### Closure reason - all closures in the year

Reason for closure	Count	Percentage	Avg days on support
Granted Leave to Remain	14	48%	1330
No longer eligible	11	38%	1121
Accessed Asylum Support	3	10%	309
Left the UK (HO / LA funded)	1	3%	285
Total	29	100%	1109

### Onward referral for those no longer eligible

Referral	Count	Avg days on support
Referred to borough where ordinary resident	5	1356
Support accessed through friends / family	5	911
Employment	1	1002
Total	11	1121

### Closure reason - all closures in the year







## Families with Children in Need

### Local authorities uploading financial data:

2/3 subscribers

$\overline{}$	Edinburgh	$\supset$ $\subset$	Glasgow	
$\overline{}$				-

### **Referrals and Supported Households**

	Q1	Q2	Q3	Q4	Total
New referrals	3	3	4	14	24
New households taken on for support	2	3	7	3	15
Supported households closed	(Blank)	4	9	5	18

### Time on support

	Q1	Q2	Q3	Q4
Average number of days on support <sup>†</sup>	561	648	685	687
Households supported for 1000 days†	2	3	6	6
1000 day households as % of total <sup>†</sup>	6%	9%	19%	20%

### **Support Costs**

	QT	Q2	Q3	Q4
Supported households <sup>†</sup>	35	34	32	30
Dependents of supported households <sup>†</sup>	87	88	88	81
Total weekly cost †	£10.0K	£10.2K	£9.1K	£7.9K
Average annual cost per household <sup>†*</sup>	£14.8K	£15.6K	£14.8K	£13.7K
Total annual cost <sup>†*</sup>	£519.0K	£529.1K	£472.9K	£410.9K



### **Immigration Status of Supported Households - Families**

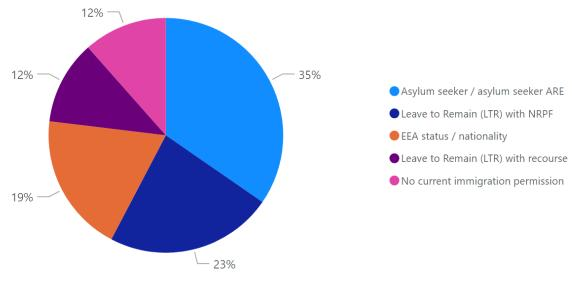
### Immigration status - financially supported as of 31 March 2023

Immigration Status	Immigration Status Groups	Count	Percentage
Illegal entrant / Deception - claimed asylum	Asylum seeker / asylum seeker ARE	4	13%
In Country Asylum Seeker	Asylum seeker / asylum seeker ARE	1	3%
Overstayer / Breach - claimed asylum	Asylum seeker / asylum seeker ARE	3	10%
Port Case	Asylum seeker / asylum seeker ARE	1	3%
Awaiting first immigration check	Awaiting first immigration check	4	13%
EUSS application submitted pre-30 June 2021	EEA status / nationality	1	3%
Pre-settled status LTR (EUSS)	EEA status / nationality	4	13%
Limited leave with NRPF (10 year route)	Leave to Remain (LTR) with NRPF	3	10%
Limited leave with NRPF (other)	Leave to Remain (LTR) with NRPF	3	10%
DDV Concession	Leave to Remain (LTR) with recourse	1	3%
Limited leave with recourse to public funds (10 year route)	Leave to Remain (LTR) with recourse	1	3%
Limited leave with recourse to public funds (following COC)	Leave to Remain (LTR) with recourse	1	3%
Overstayer / Breach - did not claim asylum	No current immigration permission	2	7%
Status not confirmed	No current immigration permission	1	3%
Total		30	100%

### Summary of immigration status - supported as of 31 March 2023‡

Immigration Status Groups	Count	Percentage
Asylum seeker / asylum seeker ARE	9	35%
Leave to Remain (LTR) with NRPF	6	23%
EEA status / nationality	5	19%
Leave to Remain (LTR) with recourse	3	12%
No current immigration permission	3	12%
Total	26	100%

### Summary of immigration status - supported as of 31 March 2023‡





### **Immigration Status of Referred Households - Families**

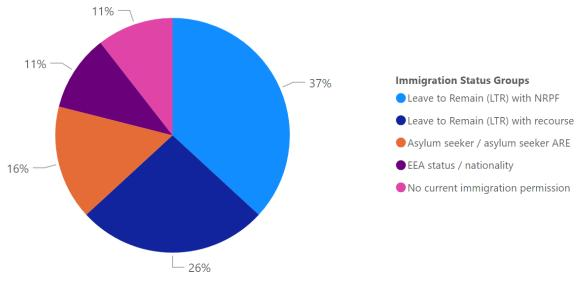
### Immigration status - all referrals for the year

Immigration Status	Immigration Status Groups	Count	Percentage
Illegal entrant / Deception - claimed asylum	Asylum seeker / asylum seeker ARE	3	13%
Awaiting first immigration check	Awaiting first immigration check	5	21%
Pre-settled status LTR (EUSS)	EEA status / nationality	2	8%
Limited leave with NRPF (10 year route)	Leave to Remain (LTR) with NRPF	2	8%
Limited leave with NRPF (other)	Leave to Remain (LTR) with NRPF	5	21%
DDV Concession	Leave to Remain (LTR) with recourse	1	4%
Limited leave with recourse to public funds (10 year route)	Leave to Remain (LTR) with recourse	3	13%
Refugee Status	Leave to Remain (LTR) with recourse	1	4%
Status not confirmed	No current immigration permission	2	8%
Total		24	100%

### Immigration status - all referrals for the year‡

Immigration Status Groups	Count	Percentage
Leave to Remain (LTR) with NRPF	7	37%
Leave to Remain (LTR) with recourse	5	26%
Asylum seeker / asylum seeker ARE	3	16%
EEA status / nationality	2	11%
No current immigration permission	2	11%
Total	19	100%

### Immigration status - all referrals for the year‡





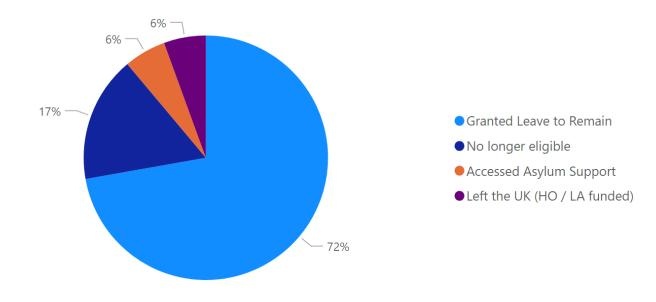
### Closure reason - all closures in the year

Reason for closure	Count	Percentage	Avg days on support
Granted Leave to Remain	13	72%	507
No longer eligible	3	17%	382
Accessed Asylum Support	1	6%	24
Left the UK (HO / LA funded)	1	6%	89
Total	18	100%	436

### Onward referral for those no longer eligible

Referral	Count ▼	Avg days on support
Employment	1	123
Mainstream benefits and housing services	1	1016
Support accessed through friends / family	1	6
Total	3	382

### Closure reason - all closures in the year







# Looked after Children and Care Leavers

### Local authorities uploading financial data:

(.../ 3 subscribers



### **Referrals and Supported Households**

	Q1	Q2	Q3	Q4	Total
New households taken on for support	(Blank)	(Blank)	(Blank)	(Blank)	(Blank)
New households added	(Blank)	(Blank)	(Blank)	(Blank)	(Blank)
Households closed	(Blank)	(Blank)	(Blank)	(Blank)	(Blank)

### **Open Households**

	Q1	Q2	Q3	Q4
Open households <sup>†</sup>	(Blank)	(Blank)	(Blank)	(Blank)
Open households under age of 18 <sup>†</sup>	(Blank)	(Blank)	(Blank)	(Blank)
Open households aged 18-20 <sup>†</sup>	(Blank)	(Blank)	(Blank)	(Blank)
Open households aged 21-24 <sup>†</sup>	(Blank)	(Blank)	(Blank)	(Blank)

### **Support Costs**

	QT	QZ	Ųs	Q4
Financially supported households <sup>†</sup>	(Blank)	(Blank)	(Blank)	(Blank)
Total weekly cost <sup>†</sup>	(Blank)	(Blank)	(Blank)	(Blank)
Average annual cost per household†*	(Blank)	(Blank)	(Blank)	(Blank)
Total annual cost <sup>†*</sup>	(Blank)	(Blank)	(Blank)	(Blank)



Immigration status - open cases as of 31 March 2023

Immigration Status Groups Count Percentage

Summary of immigration status - open cases as of 31 March 2023

Immigration Status Groups

Count Percentage

Summary of immigration status - open cases as of 31 March 2023

