



# NRPF Connect Data Report 2022/23

North West

# Introduction



# What is the NRPF Connect data report 2022/23?

This data report collates and analyses the data recorded by councils in the North West using NRPF Connect in the 2022/23 financial year. It provides a snapshot of referrals made and the support provided by social care services around the UK for people with no recourse to public funds (NRPF). The data is used to inform policy recommendations.

# What is NRPF Connect?

NRPF Connect is the national database and case management tool for councils to record details of households with NRPF that are being provided with accommodation and/or financial support by social services, hosted by the NRPF Network.

# What support is recorded on NRPF Connect?

Councils can provide accommodation and financial support to people who are excluded from claiming benefits and mainstream housing assistance when statutory duties are engaged under social care legislation. Local authorities across the UK record the social care services they provide to families, adults with care needs, and care leavers with no recourse to public funds (NRPF). You can read more about NRPF support on the <a href="NRPF Network website">NRPF Network website</a>.

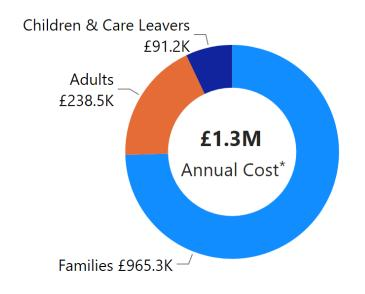
## Notes on the data

- "Adults" refers to adults with care needs provided with support under S18(1) Care Act 2014, S19(1) Care Act 2014, S12 Social Work (Scotland) Act 1968, P7 Housing Act 1996, S1 Localism Act 2011, or S117 Mental Health Act 1983.
- "Families" refers to families with a child in need with support under S17 Children Act 1989 or S22 Children (Scotland) Act 1995.
- "Children and care leavers" refers to looked after children and young people leaving care supported under Children (Leaving Care) Act 2000, S20 Children Act 1989, S25 Children (Scotland) Act 1995, or S29 & S30 Children (Scotland) Act 1995.
- "Support costs" relate to accommodation and financial support (subsistence) costs only, and do not include staffing or other costs incurred by councils delivering support to NRPF households.
- Data was last downloaded from NRPF Connect on 05/12/2023

# Key

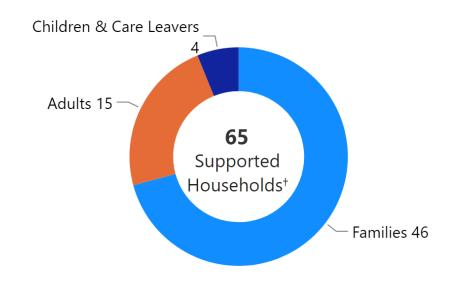
- \* Weekly cost at end of quarter/year x 52
- <sup>†</sup> For supported cases open at end of quarter/year
- <sup>‡</sup> Those awaiting a first immigration check have been removed from the summary











Average days on support<sup>†</sup>

Adults Families

734 433





# Adults with care and support needs

# **Costs and Caseloads - Adults with care and support needs**

# **Local authorities uploading financial data:**

2/5 subscribers

Lancashire Manchester

# **Referrals and Supported Households**

	Q1	Q2	Q3	Q4	Total
New referrals	19	22	34	40	115
New households taken on for support	3	3	2	3	11
Supported households closed	2	(Blank)	4	4	10

# **Time on support**

	Q1	Q2	Q3	Q4
Average number of days on support <sup>†</sup>	797	748	822	734
Households supported for 1000 days <sup>†</sup>	3	4	4	3
1000 day households as % of total <sup>†</sup>	20%	22%	25%	20%

# **Support Costs**

	Q1	Q2	Q3	Q4
Supported households <sup>†</sup>	15	18	16	15
Dependents of supported households <sup>†</sup>	0	0	0	0
Total weekly cost †	£4.0K	£5.1K	£4.7K	£4.6K
Average annual cost per household <sup>†*</sup>	£13.7K	£14.8K	£15.1K	£15.9K
Total annual cost <sup>†*</sup>	£205.9K	£267.2K	£242.0K	£238.5K



# Immigration Status of Supported Households - Adults with care and support needs

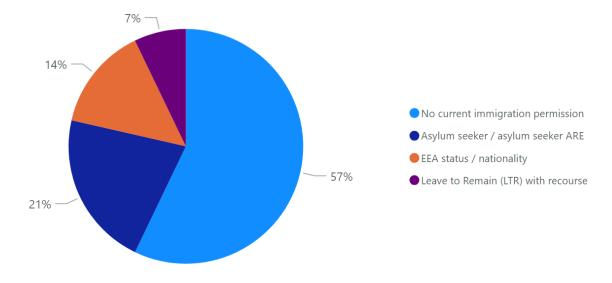
## Immigration status - financially supported as of 31 March 2023

Immigration Status	Immigration Status Groups	Count	Percentage
Illegal entrant / Deception - claimed asylum	Asylum seeker / asylum seeker ARE	2	13%
Overstayer / Breach - claimed asylum	Asylum seeker / asylum seeker ARE	1	7%
Awaiting first immigration check	Awaiting first immigration check	1	7%
EEA / family member (resident Dec 20)- unlawfully present	EEA status / nationality	1	7%
Pre-settled status LTR (EUSS)	EEA status / nationality	1	7%
Limited leave with recourse to public funds (10 year route)	Leave to Remain (LTR) with recourse	1	7%
Illegal entrant / Deception - did not claim asylum	No current immigration permission	1	7%
Overstayer / Breach - did not claim asylum	No current immigration permission	6	40%
Status not confirmed	No current immigration permission	1	7%
Total		15	100%

#### Summary of immigration status - supported as of 31 March 2023‡

Immigration Status Groups	Count	Percentage
No current immigration permission	8	57%
Asylum seeker / asylum seeker ARE	3	21%
EEA status / nationality	2	14%
Leave to Remain (LTR) with recourse	1	7%
Total	14	100%

#### Summary of immigration status - supported as of 31 March 2023‡





# **Immigration Status of Referred Households - Adults with care and support needs**

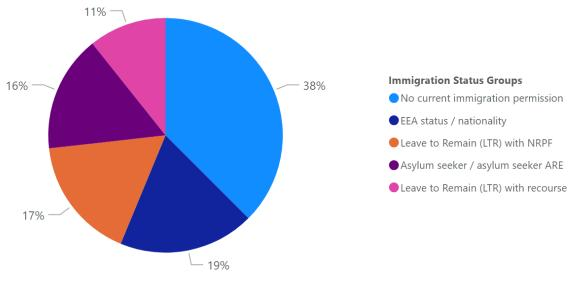
## Immigration status - all referrals for the year

Immigration Status	Immigration Status Groups	Count	Percentage
Illegal entrant / Deception - claimed asylum	Asylum seeker / asylum seeker ARE	9	8%
In Country Asylum Seeker	Asylum seeker / asylum seeker ARE	3	3%
Overstayer / Breach - claimed asylum	Asylum seeker / asylum seeker ARE	5	4%
Port Case	Asylum seeker / asylum seeker ARE	1	1%
Awaiting first immigration check	Awaiting first immigration check	3	3%
EEA / family member (resident Dec 20)- unlawfully present	EEA status / nationality	10	9%
EUSS application submitted pre-30 June 2021	EEA status / nationality	2	2%
Pre-settled status LTR (EUSS)	EEA status / nationality	8	7%
Settled status ILR (EUSS)	EEA status / nationality	1	1%
Leave to Enter as visitor - NRPF	Leave to Remain (LTR) with NRPF	1	1%
Limited leave with NRPF (10 year route)	Leave to Remain (LTR) with NRPF	4	3%
Limited leave with NRPF (other)	Leave to Remain (LTR) with NRPF	14	12%
DDV Concession	Leave to Remain (LTR) with recourse	3	3%
Indefinite Leave	Leave to Remain (LTR) with recourse	2	2%
Limited leave with recourse to public funds (10 year route)	Leave to Remain (LTR) with recourse	4	3%
Limited leave with recourse to public funds (following COC)	Leave to Remain (LTR) with recourse	1	1%
Refugee Status	Leave to Remain (LTR) with recourse	2	2%
Illegal entrant / Deception - did not claim asylum	No current immigration permission	3	3%
Overstayer / Breach - did not claim asylum	No current immigration permission	25	22%
Status not confirmed	No current immigration permission	14	12%
Total		115	100%

#### Immigration status - all referrals for the year‡

Immigration Status Groups	Count ▼	Percentage
No current immigration permission	42	38%
EEA status / nationality	21	19%
Leave to Remain (LTR) with NRPF	19	17%
Asylum seeker / asylum seeker ARE	18	16%
Leave to Remain (LTR) with recourse	12	11%
Total	112	100%

#### Immigration status - all referrals for the year‡





# **Case Closure Reasons - Adults with care and support needs**

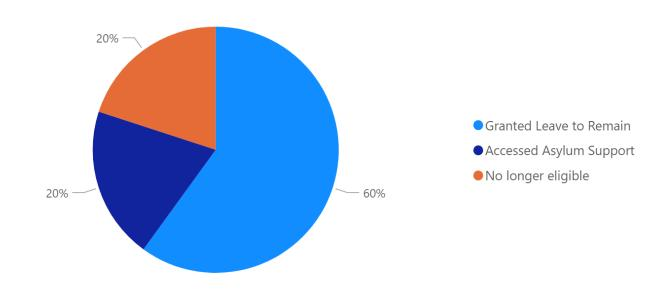
## Closure reason - all closures in the year

Reason for closure	Count	Percentage	Avg days on support
Granted Leave to Remain	6	60%	824
Accessed Asylum Support	2	20%	150
No longer eligible	2	20%	84
Total	10	100%	541

## Onward referral for those no longer eligible

Referral	Count	Avg days on support
Referred to borough where ordinary resident	1	81
Support accessed through friends / family	1	87
Total	2	84

## Closure reason - all closures in the year







# Families with Children in Need

# Local authorities uploading financial data:

5 / 5 subscribers

$\subseteq$	Lancashire	$\supset$ $\subset$	Liverpool	$\supset$ $\subset$	Manchester	$\supset$
	Rochdale	$\supset$ $\subset$	Salford			

# **Referrals and Supported Households**

	Q1	Q2	Q3	Q4	Total
New referrals	27	31	40	44	142
New households taken on for support	16	8	20	21	65
Supported households closed	8	12	14	20	54

# Time on support

	Q1	Q2	Q3	Q4
Average number of days on support <sup>†</sup>	606	582	515	433
Households supported for 1000 days <sup>†</sup>	11	9	9	7
1000 day households as % of total <sup>†</sup>	26%	23%	20%	15%

# **Support Costs**

	Q1	Q2	Q3	Q4
Supported households <sup>†</sup>	43	39	45	46
Dependents of supported households <sup>†</sup>	79	72	81	86
Total weekly cost †	£14.6K	£14.9K	£17.1K	£18.6K
Average annual cost per household <sup>†*</sup>	£17.6K	£19.9K	£19.8K	£21.0K
Total annual cost <sup>†*</sup>	£758.1K	£775.7K	£889.9K	£965.3K



# **Immigration Status of Supported Households - Families**

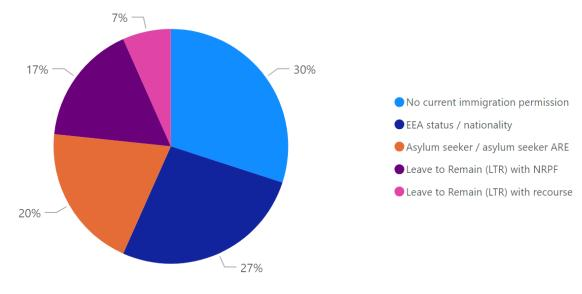
## Immigration status - financially supported as of 31 March 2023

Immigration Status	Immigration Status Groups	Count	Percentage
Illegal entrant / Deception - claimed asylum	Asylum seeker / asylum seeker ARE	2	4%
In Country Asylum Seeker	Asylum seeker / asylum seeker ARE	1	2%
Overstayer / Breach - claimed asylum	Asylum seeker / asylum seeker ARE	3	7%
Awaiting first immigration check	Awaiting first immigration check	16	35%
EEA / family member (resident Dec 20)- unlawfully present	EEA status / nationality	3	7%
EUSS application submitted pre-30 June 2021	EEA status / nationality	1	2%
Pre-settled status LTR (EUSS)	EEA status / nationality	4	9%
Limited leave with NRPF (10 year route)	Leave to Remain (LTR) with NRPF	1	2%
Limited leave with NRPF (other)	Leave to Remain (LTR) with NRPF	4	9%
Limited leave with recourse to public funds (10 year route)	Leave to Remain (LTR) with recourse	2	4%
Overstayer / Breach - did not claim asylum	No current immigration permission	8	17%
Status not confirmed	No current immigration permission	1	2%
Total		46	100%

## Summary of immigration status - supported as of 31 March 2023‡

Immigration Status Groups	Count	Percentage
No current immigration permission	9	30%
EEA status / nationality	8	27%
Asylum seeker / asylum seeker ARE	6	20%
Leave to Remain (LTR) with NRPF	5	17%
Leave to Remain (LTR) with recourse	2	7%
Total	30	100%

# Summary of immigration status - supported as of 31 March 2023‡





# **Immigration Status of Referred Households - Families**

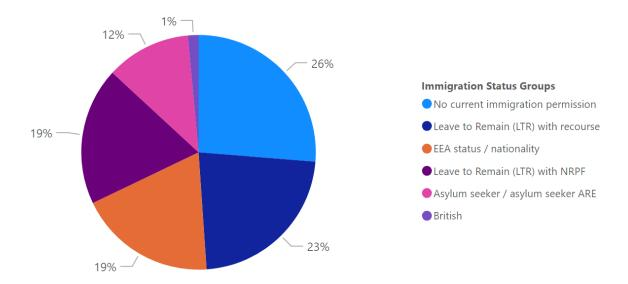
## Immigration status - all referrals for the year

Immigration Status	Immigration Status Groups	Count	Percentage
Illegal entrant / Deception - claimed asylum	Asylum seeker / asylum seeker ARE	4	3%
In Country Asylum Seeker	Asylum seeker / asylum seeker ARE	4	3%
Overstayer / Breach - claimed asylum	Asylum seeker / asylum seeker ARE	8	6%
Awaiting first immigration check	Awaiting first immigration check	5	4%
British	British	2	1%
EEA / family member (resident Dec 20)- unlawfully present	EEA status / nationality	11	8%
EUSS application submitted pre-30 June 2021	EEA status / nationality	2	1%
Pre-settled status LTR (EUSS)	EEA status / nationality	11	8%
Settled status ILR (EUSS)	EEA status / nationality	2	1%
Limited leave with NRPF (10 year route)	Leave to Remain (LTR) with NRPF	8	6%
Limited leave with NRPF (other)	Leave to Remain (LTR) with NRPF	18	13%
DDV Concession	Leave to Remain (LTR) with recourse	8	6%
Indefinite Leave	Leave to Remain (LTR) with recourse	1	1%
Limited leave with recourse to public funds (10 year route)	Leave to Remain (LTR) with recourse	12	8%
Limited leave with recourse to public funds (following COC)	Leave to Remain (LTR) with recourse	2	1%
Limited leave with recourse to public funds (other)	Leave to Remain (LTR) with recourse	6	4%
Refugee Status	Leave to Remain (LTR) with recourse	2	1%
Illegal entrant / Deception - did not claim asylum	No current immigration permission	1	1%
Overstayer / Breach - did not claim asylum	No current immigration permission	21	15%
Status not confirmed	No current immigration permission	14	10%
Total		142	100%

## Immigration status - all referrals for the year‡

Immigration Status Groups	Count	Percentage
No current immigration permission	36	26%
Leave to Remain (LTR) with recourse	31	23%
EEA status / nationality	26	19%
Leave to Remain (LTR) with NRPF	26	19%
Asylum seeker / asylum seeker ARE	16	12%
British	2	1%
Total	137	100%

#### Immigration status - all referrals for the year‡





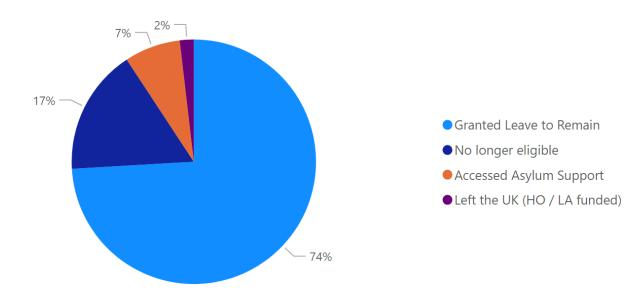
# Closure reason - all closures in the year

Reason for closure	Count	Percentage	Avg days on support
Granted Leave to Remain	40	74%	404
No longer eligible	9	17%	90
Accessed Asylum Support	4	7%	268
Left the UK (HO / LA funded)	1	2%	386
Total	54	100%	341

## Onward referral for those no longer eligible

Referral	Count	Avg days on support
Support accessed through friends / family	8	65
Employment	1	290
Total	9	90

## Closure reason - all closures in the year







# Looked after Children and Care Leavers

# Local authorities uploading financial data:

2/5 subscribers

$\overline{}$	Lancashire	$\supset$ $\subset$	Salford	
$\overline{}$		$\overline{}$		-

# **Referrals and Supported Households**

	Q1	Q2	Q3	Q4	Total
New households taken on for support	1	(Blank)	1	(Blank)	2
New households added	1	1	1	2	5
Households closed	(Blank)	(Blank)	(Blank)	1	1

# **Open Households**

	Q1	Q2	Q3	Q4
Open households <sup>†</sup>	2	3	4	5
Open households under age of 18 <sup>†</sup>	1	2	1	2
Open households aged 18-20 <sup>†</sup>	1	1	3	3
Open households aged 21-24 <sup>†</sup>	(Blank)	(Blank)	(Blank)	(Blank)

# **Support Costs**

	Q1	Q2	Q3	Q4
Financially supported households <sup>†</sup>	3	3	4	4
Total weekly cost <sup>†</sup>	£555.4	£555.4	£1.8K	£1.8K
Average annual cost per household <sup>†*</sup>	£9.6K	£9.6K	£22.8K	£22.8K
Total annual cost <sup>†*</sup>	£28.9K	£28.9K	£91.2K	£91.2K



# **Immigration Status of Supported Households - Children and Care Leavers**

#### Immigration status - open cases as of 31 March 2023

Immigration Status	Immigration Status Groups	Count	Percentage
Illegal entrant / Deception - claimed asylum	Asylum seeker / asylum seeker ARE	2	40%
Status not confirmed	No current immigration permission	3	60%
Total		5	100%

#### Summary of immigration status - open cases as of 31 March 2023

Immigration Status Groups	Count	Percentage
No current immigration permission	3	60%
Asylum seeker / asylum seeker ARE	2	40%
Total	5	100%

#### Summary of immigration status - open cases as of 31 March 2023

