



# NRPF Connect Data Report 2022/23

North East

# Introduction



# What is the NRPF Connect data report 2022/23?

This data report collates and analyses the data recorded by councils in the North East using NRPF Connect in the 2022/23 financial year. It provides a snapshot of referrals made and the support provided by social care services around the UK for people with no recourse to public funds (NRPF). The data is used to inform policy recommendations.

#### What is NRPF Connect?

NRPF Connect is the national database and case management tool for councils to record details of households with NRPF that are being provided with accommodation and/or financial support by social services, hosted by the NRPF Network.

# What support is recorded on NRPF Connect?

Councils can provide accommodation and financial support to people who are excluded from claiming benefits and mainstream housing assistance when statutory duties are engaged under social care legislation. Local authorities across the UK record the social care services they provide to families, adults with care needs, and care leavers with no recourse to public funds (NRPF). You can read more about NRPF support on the <a href="NRPF Network website">NRPF Network website</a>.

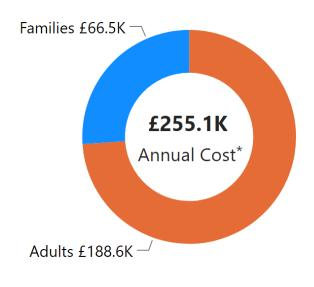
#### Notes on the data

- "Adults" refers to adults with care needs provided with support under S18(1) Care Act 2014, S19(1) Care Act 2014, S12 Social Work (Scotland) Act 1968, P7 Housing Act 1996, S1 Localism Act 2011, or S117 Mental Health Act 1983.
- "Families" refers to families with a child in need with support under S17 Children Act 1989 or S22 Children (Scotland) Act 1995.
- "Children and care leavers" refers to looked after children and young people leaving care supported under Children (Leaving Care) Act 2000, S20 Children Act 1989, S25 Children (Scotland) Act 1995, or S29 & S30 Children (Scotland) Act 1995.
- "Support costs" relate to accommodation and financial support (subsistence) costs only, and do not include staffing or other costs incurred by councils delivering support to NRPF households.
- Data was last downloaded from NRPF Connect on 05/12/2023

# Key

- \* Weekly cost at end of quarter/year x 52
- † For supported cases open at end of quarter/year
- <sup>‡</sup> Those awaiting a first immigration check have been removed from the summary

**5** New Supported Households

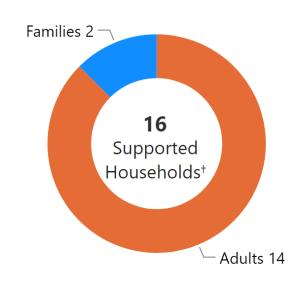


Support ended due to grant of Leave to Remain

Adults Families

-- 10...





Average days on support<sup>†</sup>

Adults Families **2K 589** 





# Adults with care and support needs

# **Costs and Caseloads - Adults with care and support needs**

# **Local authorities uploading financial data:**

4 / 4 subscribers

Durham	$\supset$ $\subset$	Gateshead	$\supset$ $\subset$	Middlesbrough	$\supset$
Newcastle	$\overline{}$				

# **Referrals and Supported Households**

	Q1	Q2	Q3	Q4	Total
New referrals	9	19	12	8	48
New households taken on for support	(Blank)	2	(Blank)	2	4
Supported households closed	(Blank)	1	(Blank)	1	2

# Time on support

	Q1	Q2	Q3	Q4
Average number of days on support <sup>†</sup>	2K	2K	2K	2K
Households supported for 1000 days†	7	8	10	10
1000 day households as % of total <sup>†</sup>	58%	62%	77%	71%

# **Support Costs**

	Q1	Q2	Q3	Q4
Supported households <sup>†</sup>	12	13	13	14
Dependents of supported households <sup>†</sup>	2	2	2	2
Total weekly cost †	£2.9K	£2.9K	£2.9K	£3.6K
Average annual cost per household <sup>†*</sup>	£12.4K	£11.4K	£11.4K	£13.5K
Total annual cost <sup>†*</sup>	£148.8K	£148.7K	£148.8K	£188.6K



# Immigration Status of Supported Households - Adults with care and support needs

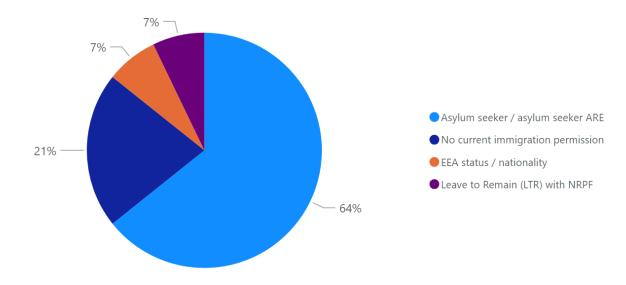
#### Immigration status - financially supported as of 31 March 2023

Immigration Status	Immigration Status Groups	Count	Percentage
Illegal entrant / Deception - claimed asylum	Asylum seeker / asylum seeker ARE	7	50%
Overstayer / Breach - claimed asylum	Asylum seeker / asylum seeker ARE	2	14%
EEA / family member (resident Dec 20)- unlawfully present	EEA status / nationality	1	7%
Limited leave with NRPF (other)	Leave to Remain (LTR) with NRPF	1	7%
Overstayer / Breach - did not claim asylum	No current immigration permission	1	7%
Status not confirmed	No current immigration permission	2	14%
Total		14	100%

#### Summary of immigration status - supported as of 31 March 2023‡

Immigration Status Groups	Count	Percentage
Asylum seeker / asylum seeker ARE	9	64%
No current immigration permission	3	21%
EEA status / nationality	1	7%
Leave to Remain (LTR) with NRPF	1	7%
Total	14	100%

#### Summary of immigration status - supported as of 31 March 2023‡





# **Immigration Status of Referred Households - Adults with care and support needs**

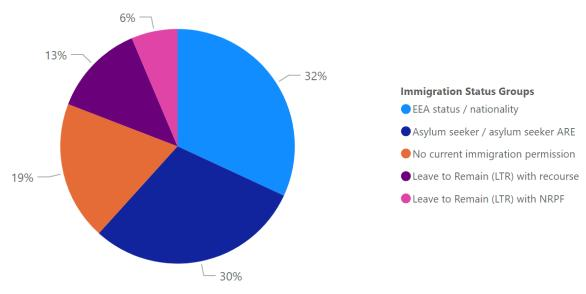
#### Immigration status - all referrals for the year

Immigration Status	Immigration Status Groups	Count	Percentage
Illegal entrant / Deception - claimed asylum	Asylum seeker / asylum seeker ARE	5	10%
In Country Asylum Seeker	Asylum seeker / asylum seeker ARE	2	4%
Overstayer / Breach - claimed asylum	Asylum seeker / asylum seeker ARE	6	13%
Port Case	Asylum seeker / asylum seeker ARE	1	2%
Awaiting first immigration check	Awaiting first immigration check	1	2%
EEA / family member (resident Dec 20)- unlawfully present	EEA status / nationality	7	15%
EUSS application submitted pre-30 June 2021	EEA status / nationality	1	2%
Pre-settled status LTR (EUSS)	EEA status / nationality	4	8%
Settled status ILR (EUSS)	EEA status / nationality	3	6%
Leave to Enter as visitor - NRPF	Leave to Remain (LTR) with NRPF	2	4%
Limited leave with NRPF (other)	Leave to Remain (LTR) with NRPF	1	2%
Indefinite Leave	Leave to Remain (LTR) with recourse	2	4%
Limited leave with recourse to public funds (other)	Leave to Remain (LTR) with recourse	3	6%
Refugee Status	Leave to Remain (LTR) with recourse	1	2%
Overstayer / Breach - did not claim asylum	No current immigration permission	4	8%
Status not confirmed	No current immigration permission	5	10%
Total		48	100%

#### Immigration status - all referrals for the year‡

Immigration Status Groups	Count ▼	Percentage
EEA status / nationality	15	32%
Asylum seeker / asylum seeker ARE	14	30%
No current immigration permission	9	19%
Leave to Remain (LTR) with recourse	6	13%
Leave to Remain (LTR) with NRPF	3	6%
Total	47	100%

#### Immigration status - all referrals for the year‡





# **Case Closure Reasons - Adults with care and support needs**

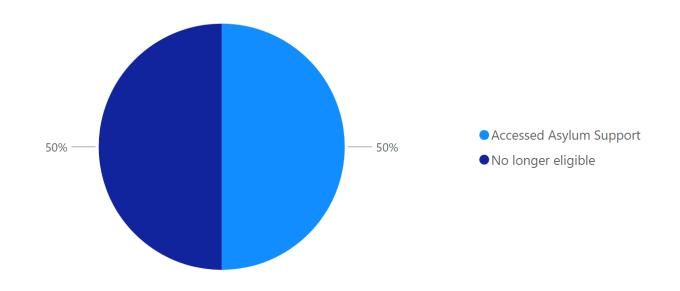
#### Closure reason - all closures in the year

Reason for closure	Count	Percentage	Avg days on support
Accessed Asylum Support	1	50%	184
No longer eligible	1	50%	48
Total	2	100%	116

#### Onward referral for those no longer eligible

Referral	Count	Avg days on support
Support accessed through VCS	1	48
Total	1	48

#### Closure reason - all closures in the year







# Families with Children in Need

# Local authorities uploading financial data:

2/4 subscribers

$\overline{}$	Durham	$\neg$	Gateshead	
	Dumam		Galesneau	

# **Referrals and Supported Households**

	Q1	Q2	Q3	Q4	Total
New referrals	(Blank)	1	1	1	3
New households taken on for support	(Blank)	(Blank)	1	(Blank)	1
Supported households closed	(Blank)	5	(Blank)	(Blank)	5

# Time on support

	Q1	Q2	Q3	Q4
Average number of days on support <sup>†</sup>	2K	845	499	589
Households supported for 1000 days <sup>†</sup>	5	(Blank)	(Blank)	1
1000 day households as % of total <sup>†</sup>	83%	(Blank)	(Blank)	50%

# **Support Costs**

	Q1	Q2	Q3	Q4
Supported households <sup>†</sup>	6	1	2	2
Dependents of supported households <sup>†</sup>	10	3	6	6
Total weekly cost †	£2.4K	£874.4	£1.3K	£1.3K
Average annual cost per household <sup>†*</sup>	£21.2K	£45.5K	£33.2K	£33.2K
Total annual cost <sup>†*</sup>	£127.1K	£45.5K	£66.5K	£66.5K



# **Immigration Status of Supported Households - Families**

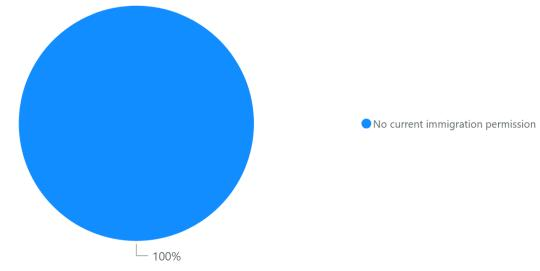
#### Immigration status - financially supported as of 31 March 2023

Immigration Status	Immigration Status Groups	Count	Percentage
Awaiting first immigration check	Awaiting first immigration check	1	50%
No record held by Home Office	No current immigration permission	1	50%
Total		2	100%

## Summary of immigration status - supported as of 31 March 2023‡

Immigration Status Groups	Count	Percentage
No current immigration permission	1	100%
Total	1	100%

#### Summary of immigration status - supported as of 31 March 2023‡





# **Immigration Status of Referred Households - Families**

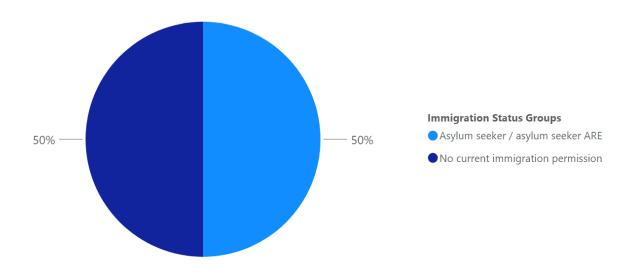
#### Immigration status - all referrals for the year

Immigration Status	Immigration Status Groups	Count	Percentage
Illegal entrant / Deception - claimed asylum	Asylum seeker / asylum seeker ARE	1	33%
Awaiting first immigration check	Awaiting first immigration check	1	33%
Status not confirmed	No current immigration permission	1	33%
Total		3	100%

#### Immigration status - all referrals for the year‡

Immigration Status Groups	Count ▼	Percentage
Asylum seeker / asylum seeker ARE	1	50%
No current immigration permission	1	50%
Total	2	100%

# Immigration status - all referrals for the year‡





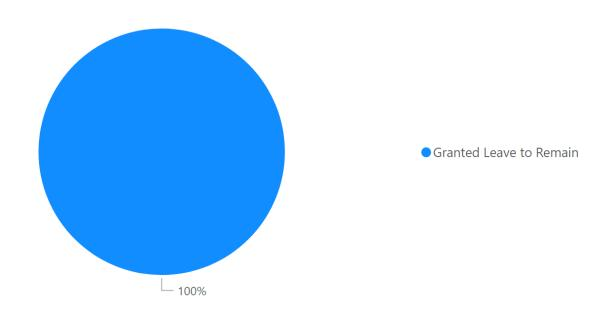
## Closure reason - all closures in the year

Reason for closure	Count	Percentage	Avg days on support
Granted Leave to Remain	5	100%	2386
Total	5	100%	2386

#### Onward referral for those no longer eligible

Referral Count Avg days on support

#### Closure reason - all closures in the year







# Looked after Children and Care Leavers

# Local authorities uploading financial data:

(.../ 4 subscribers



# **Referrals and Supported Households**

	Q1	Q2	Q3	Q4	Total
New households taken on for support	(Blank)	(Blank)	(Blank)	(Blank)	(Blank)
New households added	(Blank)	(Blank)	(Blank)	(Blank)	(Blank)
Households closed	(Blank)	3	5	(Blank)	8

# **Open Households**

	QT	Q2	Q3	Q4
Open households <sup>†</sup>	8	5	1	1
Open households under age of 18 <sup>†</sup>	(Blank)	(Blank)	(Blank)	(Blank)
Open households aged 18-20 <sup>†</sup>	(Blank)	(Blank)	(Blank)	(Blank)
Open households aged 21-24 <sup>†</sup>	8	5	1	1

# **Support Costs**

	Q1	Q2	Q3	Q4
Financially supported households <sup>†</sup>	7	4	(Blank)	(Blank)
Total weekly cost <sup>†</sup>	£1.7K	£1.1K	(Blank)	(Blank)
Average annual cost per household†*	£12.7K	£14.2K	(Blank)	(Blank)
Total annual cost <sup>†*</sup>	£88.7K	£56.9K	(Blank)	(Blank)



# **Immigration Status of Supported Households - Children and Care Leavers**

## Immigration status - open cases as of 31 March 2023

Total		1	100%
Overstayer / Breach - claimed asylum	Asylum seeker / asylum seeker ARE	1	100%
Immigration Status	Immigration Status Groups	Count	Percentage

#### Summary of immigration status - open cases as of 31 March 2023

Immigration Status Groups	Count ▼	Percentage
Asylum seeker / asylum seeker ARE	1	100%
Total	1	100%

## Summary of immigration status - open cases as of 31 March 2023

